



Product: <u>0975 254 102</u> ☑

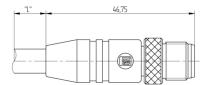
PROFIBUS Data Single-Ended Cordset: M12 Standard, male, straight, 5-pin, B-coded, shielded, black body, 50 V AC / 60 V DC, 4 A; PUR violet cable, 2-wires, 0.34 mm²

Product Description

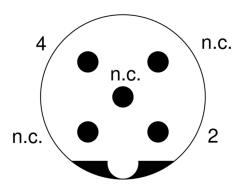
PROFIBUS Data Single-Ended Cordset: M12 Standard, male, straight, 5-pin, B-coded, shielded, black body, 50 V AC / 60 V DC, 4 A; PUR violet cable, 2-wires, 0.34 mm²

Technical Drawing






Male



Technical Specifications

Face View



Technical Data

| Data Connectors |
|-----------------------|
| M12 Standard |
| Lumberg Automation |
| Cordset, single ended |
| Male |
| Straight |
| 5 |
| В |
| Shielded |
| Coupling Screw |
| 60 V |
| 1.5 kV |
| 50 V AC / 60 V DC |
| 4 A |
| PROFIBUS |
| ≤ 10 mOhm |
| |

| Insulation Resistance: | > 10^9 Ohm |
|-------------------------------------|---|
| Mating Cycles: | ≤ 100 |
| Ambient Temperature (Operation)*: | - 25 °C - + 80 °C |
| Protection Degree / IP Rating**: | IP65, IP67 |
| Design Standard: | IEC 61076-2-101 |
| Pollution Degree: | 3 acc. to DIN EN 60664-1 (VDE 0110-1) |
| Overvoltage Category: | III acc. to DIN EN 60664-1 (VDE 0110-1) |

Materials

| Contact Base Material: | CuZn |
|--------------------------------------|------------------|
| Contact base Material. | Cuzii |
| Contact Plating: | Cu/Au |
| Contact Bearer Material: | TPU-GF |
| Contact Bearer Color: | Violett |
| Flammability Class (Contact Bearer): | UL 94 HB |
| Molded Body Material: | TPU |
| Molded Body Color: | Black |
| Flammability Class (Molded Body): | UL 94 HB |
| Attachment Material: | CuZn |
| Attachment Plating: | Nickel-plated |
| Shielding Material: | CuZn, tin-plated |

Additional Technical Data

| Fastening Torque (Attachment): |
|--------------------------------|
|--------------------------------|

Cable Data

| Cable Number: | 254 |
|---|---|
| Conductor Size: | 0.34 mm ² |
| Number of Wires: | 2 |
| Minimal Bending Radius (Fixed Inst): | >5xD |
| Minimal Bending Radius (Flexible Inst): | > 10 x D |
| Cycles (Bending): | >1 M |
| Conductor material: | Cu |
| Cable Jacket Material: | PUR |
| Cable Jacket Color: | violet matt similarly RAL 4001 |
| Cable Diameter D: | ø 7.60 ± 0.30 mm |
| Wire Insulation Material: | PE |
| Insulated Wire Diameter: | ø 2.60 ± 0.05 mm |
| Overall Shield (Cable): | Cu-ETP1 tinned |
| Foil shield: | AI-PT Foil |
| Ambient Temperature (Fixed Installation): | - 50 °C - + 80 °C |
| Ambient Temperature (Flex Installation): | - 25 °C - + 80 °C |
| Ambient Temperature (Drag Chain Inst): | - 25 °C - + 60 °C |
| UL Cable Type: | AWM: 20549 |
| Flammability Class (Cable Jacket): | DIN EN 60332-2-2, VDE 0482-332-2-2, IEC 60332-2-2, CSA FT-2, flame-retardant |
| Cable Characteristics: | Exclusion of dangerous materials; Line fulfills the transmission values RS485 (Type A) of the PROFIBUS user organization; Free of lacquer wetting disturbing substances; Good microbes and hydrolysis resistance Mainly plasticizer diffusion free; Good chemical and oil resistance; Exclusion of PVC and Silicone; Coldness flexibility |
| Core Colors: | red, green |

Safety & Environmental Compliance

| RoHS Compliant: | 1/00 | | |
|-----------------|------|--|--|
| Rono Compilant. | yes | | |

Resistances

| Halogenfree: | DIN EN 50267-2-1, IEC 60754-1, VDE 0482-267-2-1 | |
|--------------|---|--|
|--------------|---|--|

Notes

| Note Derating: | Notice derating | |
|--|--|--|
| Protection Degree / IP Rating Note: | ** only if mounted and locked in combination with Hirschmann / Lumberg Automation connector. | |
| Note: | Do not connect or disconnect under load. | |

Variants

| Item # | Item Description | Cable Length |
|--------|--------------------|--------------|
| 63558 | 0975 254 102/0,3 M | 0.3 m |
| 39659 | 0975 254 102/0,5 M | 0.5 m |
| 89452 | 0975 254 102/0,6 M | 0.6 m |
| 12503 | 0975 254 102/1 M | 1 m |
| 17062 | 0975 254 102/2 M | 2 m |
| 12502 | 0975 254 102/3 M | 3 m |
| 27684 | 0975 254 102/4 M | 4 m |
| 12501 | 0975 254 102/5 M | 5 m |
| 29277 | 0975 254 102/6 M | 6 m |
| 56922 | 0975 254 102/8 M | 8 m |
| 34625 | 0975 254 102/10 M | 10 m |
| 62291 | 0975 254 102/15 M | 15 m |
| 47928 | 0975 254 102/20 M | 20 m |
| 47929 | 0975 254 102/25 M | 25 m |
| 47930 | 0975 254 102/30 M | 30 m |
| 47845 | 0975 254 102/40 M | 40 m |

© 2024 Belden, Inc

All Rights Reserved

Although Belden makes every reasonable effort to ensure their accuracy at the time of this publication, information and specifications described here in are subject to error or omission and to change without notice, and the listing of such information and specifications does not ensure product availability.

Belden provides the information and specifications herein on an "ASIS" basis, with no representations or warranties, whether express, statutory or implied. In no event will Belden be liable for any damages (including consequential, indirect, incidental, special, punitive, or exemplary damages) whatsoever, even if Belden has been advised of the possibility of such damages, whether in an action under contract, negligence or any other theory, arising out of or in connection with the use, or inability to use, the information or specifications described herein.

All sales of Belden products are subject to Belden's standard terms and conditions of sale.

Belden believes this product to be in compliance with all applicable environmental programs as listed in the data sheet. The information provided is correct to the best of Belden's knowledge, information and belief at the date of its publication. This information is designed only as a general guide for the safe handling, storage, and any other operation of the product itself or the one that it becomes a part of. The Product Disclosure is not to be considered a warranty or quality specification. Regulatory information is for guidance purposes only. Product users are responsible for determining the applicability of legislation and regulations based on their individual usage of the product.